

Incorporating Music, Missions, and Memory Verses into Your VBS







Daily Assembly Scripts

Day 1: Aussie Opening Assembly

Welcome (2 minutes)

SUPPLIES FOR DAY 1 WELCOME: Big suitcase stuffed with clothes for all seasons (winter coat and hat, summer clothes, swim stuff, etc.) and other items such as a snorkel mask, outback hat, water bottle, and first aid kit.

Note: If you use other items, adjust the text below to mention whatever you've put in there. Or, another way to do this is to actually put on and carry a ton of stuff as you come walking on stage all decked out. Again, adjust the text below as necessary.

Person 1: G'day, mates! Welcome to Zoomerang! We are exploring Australia this week and like the boomerang that Australia is famous for, we'll be returning to the value of life! Did you know you're of great value to us because you're of great value to God? He made you in his image!

Person 2: Come out huffing and puffing and carrying the suitcase as if it's very heavy. Have it unalpped so everything will fall out at the right time, but hold it under your arm to keep it closed for now.

Person 1: Ahh, g'day there, mate! What's going on?

Person 2: G'day! I just landed here in Australia and I'm so excited to start exploring! It's gonna be a beaut.

Person 1: A ... a ... what?

Person 2: You know, a beaut. Great! Bonzer! Fantastic!

Person 1: Oh, right, right! A beaut.

Just then the sultrase opens up and everything falls out all over the place, in a big mess.

Person 1: Whoa, mate, what's all this stuff? Begin to hold up stuff and toss it across the way as you say the following. Snorkel mask? Outback hat? Winter coat? Hat? Water bottle? Pirst aid kit? Why do you have all this for Australia? I mean, a winter coat and hat? Really?

Person 2: Well, Australia's a land of extremes. Sure, it has areas that are blistering hot, but it also has the ocean, rainforests, and even arctic cold temperatures with penquins! I just want to be prepared.

Person 1: Wow, who knew? Well, in the midst of all these unique spots in Australia, the Land Down Under, we're going to a special one. I wonder where it might be.

Person 2: I don't know, but before we head there, I want to sing a song to get in the mood!

Person 1: Okay, let's wait and let the mates know our first destination when they get to their Land Down Under Lessons. But now, everybody up on those feet and let's sing our theme song, "Zoomenna"!

Song (3 minutes)

"Zoomerang"

Song (3 minutes)

Contemporary: "Do You Not Know?" / Traditional: "You Can't Make a Monkey out of Me"

Mission Moment (5 minutes)

SHOW: "Life's Amuzing Adventure" slide

As we spend this week learning about the people God created in his image, we're going to meet a boy or girl living in a different part of the world. We're partnering with Children's Hunger Fund to help children just like these, who are living in poor conditions and don't have enough to eat.

But the best part is you can help them! And along with sending food, you can help them hear about Jesus, too!

SHOW: "Life's Amazing Adventure-Mim" slide

Are you ready to meet the first child? Pause for participation.

Great! Today, we're going to meet a very little girl named

Mimi, who lives in the country of liw anda.

SHOW: Video 1—Mimi Country: Rwanda Problem: Extreme Hunger

Did you notice where Mimi and her family live? Their house is made out of mud, and they live very far away from other people. There aren't a lot of options for her mother to find work, and she has a lot of growing children to feed. Five children. And she has to provide food for them all by herself? But even where Mimi and her family lives, a local pastor came to deliver Food Paks from Children's Hunger Fund and share with her family about Jesus!

Do you want to help kids like Mimi? Rruse for participation. Great! This week at V BS, we'll be collecting coins to put in these Coin Paks. Show Coin Pak. Take this home today and tell your family and friends about Mimi. Ask them to help you collect coins for meals. It only costs 25¢ to provide a nutritious meal for a hungry child.

These meals will be packed into a Children's Hunger Fund Food Pak, which is a box with about 20 pounds of nutritious food inside. That's enough to feed a family of four for about a week.

Aus-some Songs

Kids love to sing, and kids love song motions. That's why we do both at Zoomexing. Aus-some Songs features fun songs that reinforce the spiritual theme. We have provided a variety of songs to go along with each day's teaching, however, feel free to choose the songs that work best for your children. You can use all of the songs that work to the week or just choose a few to repeat every day so the kids can learn them. You may also want to begin teaching the songs to your children a few weeks before VBS begins.

Use your Sunday school, children's church, or Wednesday evening programs to familiarize them with the VBS music. Hand out CDs of the music or encourage parents to download the audio files from answersbookstore.com and play them for the children in the car and at home.

Note: Original purchasers of these music products are given limited permission to copy up to 25% of the total number of copies needed. Visit AnswersBookstore.com for more licensing options.

Music Leader Set

Included in each Super Starter Kit is a Music Leader USB, which provides all components of both contemporary and traditional music. The Music USB is also available for purchase separately (11-9-057). The Music USB contains MP4 files of hand motion videos and song lyric videos, as well as MP3s of the music in stereo, split, and instrumental versions. Presentation images and printable song lyrics are also included.

Contemporary Songs

Theme Song "Zoomerang" (2:35)
Day 1 Song "Do You Not Know?" (2:03)
Day 2 Song: "Wonderfully Made" (2:06)

Day 3 Song: "Masterpteor" (2:04) Day 4 Song: "One Way" (1:51) Day 5 Song: "Everything" (2:18) Any Day Song: "Take My Life" (2:40)

Traditional Songs

Theme Song: "Zoomerang" (1:43)

Day 1 Song: "You Can't Make a Monkey out of Me" (1:53)

Day 2 Song: "Fearfully and Wonderfully Made" (1:15)

Day 3 Song: "Made by the Father" (:54)

Day 4 Song: "The Greatest Story Ever Told" (3:11)

Day 5 Song: "Servant's Heart" (2:24)

Any Day Song: "Building the Kingdom" (1:39)

Additional Music Aids

Sheet Music

The Super Starter Kit includes a sheet music book with both contemporary and traditional songs. This book includes the lyrics and the accompaniment for each song. This book can also be purchased separately (11-9-065).

Lyrics

Printable lyrics for each song are available on the Music USB.

Student CDs

Audio CDs of the full-track songs are sold in packs of 10. These can be distributed to the children and their parents before or during VES to help with learning the songs. They make great rewards and souvenirs of VES, as well. The memory verse and the theme songs are together on one student CD. (Contemporary—11-9-061; Traditional—11-9-062)

Digital Downloads


Lead sheets, chord charts, and audio files of each contemporary music song are available to purchase and download from answersbookstore.com. Hand motion videos and song lyric videos are also available to purchase and download. You can also purchase licenses for distributing videos or audio files to your children.

Memory Verse Songs

Encourage your kids to learn their memory verses the easy way—by singing them! We offer fun songs for each of the memory verses from Zoomerang.

The contemporary memory verse songs are produced by Seeds Family Worship and the traditional memory verse songs are produced by Majesty Music. Both are available on the Music USB, which comes with the purchase of a Super Starter Kit. Theme Verse "Psalm 139:14" Day 1 Song: "Genesis 1-Zi" Day 2 Song: "Psalm 139:14" Day 3 Song: "Luke 6:31" Day 4 Song: "John 11:25" Day 5 Song: "Ephesians 2:10"

Turfle-y Terrific Science and Crafts



Aus-some Songs

This section is for those who may want to add a music rotation to their schedule. A Music Leader USB (including both contemporary and traditional) is included with the purchase of a Super Starter Kit or is available to purchase separately at AnswersVBS.com (11-9-057). The Music Leader USB includes memory verse hand motion videos (contemporary only), song lytic videos, and audio files for you to choose from Check with your director for the USB.

To help the children learn the VBS songs, spend some time singing them during this rotation. The theme song is fun to sing every day, along with several other songs. Choose the songs your kids will enjoy and repeat them throughout the week or use the suggestions given below. You may also want to include the day's memory werse song. (See the Fair Dinkum Verses Raview section.)

Materials

- Music Leader USB
- ☐ Aus-some Songs Station Poster (11-9-034)
- ☐ Device to play songs

Day 1

- "Zoomerang" (theme song)
- Contemporary: "Do You Not Know?"
- C: "Take My Life"
- Traditional: "Made By the Father"
- T: "Building the Kingdom"

Day 2

- C "Wonderfully Made"
- C: "Masterpiece"
- C: "One Way"
- T." Rearfully and Wonderfully Made"
- T." You Can't Make a Monkey Out of Me"
- T. "The Greatest Story"

Day 3

- "Zoomerang" (thome song)
- C: "Masterptoco"
- C "One Way"
- C: "Everything"
- T: "You Can't Make a Monkey Out of Me"
- T: "The Createst Story"
- T: "Servant's Heart"

Day 4

- C: "One Way"
- C: "Wonderfully Made"
- C: "Do You Not Know?"
- T: "The Greatest Story"
- T: "Servant's Heart"
- T: "Made By the Pather"

Day 5

- "Zoomerang" (theme song)
- C Everything
- C "Wonderfully Made"
- C: "Take My Life"
- T. "Servant's Hearf"
- T: "Fearfully and Wonderfully Made"
- T: "Building the Kingdom"



Turfle-y Terrific Science and Crafts



Fair Dinkum Verses Review

Fair Dinkum means 100% true and genuine. This section is for those who want to add a memory verse rotation to their schedule. Display the memory verse posters in your area. Envirw the memory verse by playing the appropriate song from the Music Leader USB (either video or audio) several times, encouraging the kids to sing along Then play a game to review the verse. You may want to combine this with the Aus-some Songs time.

A Music Leader USB, including both contemporary and traditional music, is available with the purchase of a Super Starter Kit or at AnswersVBS.com (13-9-057). Check with your director for the USB.

Materials

- ☐ Music Leader USB
- ☐ Pair Dinkom Verses Station Poster (11-9-035)
- Memory Verse Posters
- □ Device to play songs.

Dayl

To switer today's verse and the theme verse, write "point up" and "point at yourself" on separate pieces of cardstock. As the children say the verse, show the "point up" sign when God is mentioned in some way and the "point at yourself" sign when "I" or people are mentioned, switching throughout the verse. Let children take turns holding up the signs.

Theme Verse

I praise you, for I am fearfully and wonderfully made. Wonderful are yourworks; my soul knows it very well. Psalm 139-14 (ISSV)

I will praise thee, for I am fearfully and wonderfully made: marvellous are thy works; and that my soul knoweth right well. Psalm 13914 (KIV)

Juniors and Primaries

So God created man in his own image, in the image of God he created him; male and female he created them. Genesis 1:27 (ESV)

So God created man in his own image, in the image of God created he him, male and female created he them. Genesis 1:27 (K[V])

Pre-Primaries and Toddlers

So God created man in his own image. Genesis 1:2' (ESV)

So God created man in his own image. Genesis 1:27 (KIV)

Day 2

To review today's verse, write woods that have to do with exploring Australia (e.g., swimming in the Great Barrier Reef, hiking in the Outback, running from a crocodile, looking at a platy pas, climbing a hamboo tree, fishing, surfing, digging like a dingo) on individual pieces of paper, and place in a paper bag or sand path. Kids can take turns drawing a piece of paper out of the bag or pall. Everyone says theverse while doing the action.

Juniors and Primaries

I praise you, for I am fearfully and wooderfully made. Wonderful are your works; my soul knows it very well. Paalm 19/14 (ESV)

I will praise thee, for I am fearfully and wonderfully made: marvellous are thy works, and that my soul knoweth right well. Psalm 139.14 (KIV)

Pre-Primaries and Toddlers

I am . . . wooderfully made. Psalm 139:14 (ESV)

I am ... wonderfully made. Psalm 139:14 (KJV)

Day 3

To seriow today's verse, have children sit in a circle and pass around a 'microphone' (made from a paper towel roll). Have them recite the verse one word at a time as each child receives the mir.

Juniors and Primaries

And as you wish that others would do to you, do so to them. Luke 6:31 (ESV)

And as yew ould that men should do to you, do ye also to them likewise. Luke 6:31 (KIV)

Pre-Primaries and Toddlers

And as you wish that others would do to you, do so to them. Lake 6:31 (ESV)

And as ye would that men should do tnyou, do ye also to them likewise. Luke 6:31 (KJV)

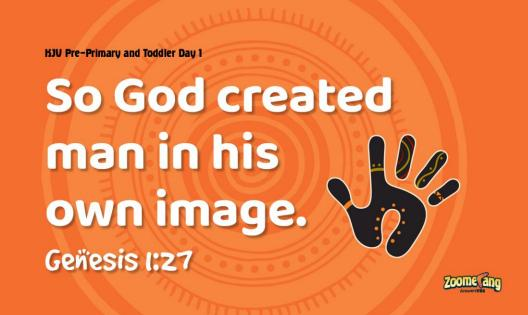
So God created man in his own image, in the image of God he created him; male and female he created them.

Genesis 1:27



So God created man in his own image.

Genesis 1:27



So God created man in his own image, in the image of God created he him; male and female created he them.

Geïesis (:27

ESU Junior and Primary Theme Verse

I praise you, for I am fearfully and wonderfully made. Wonderful are your works; my soul knows it very well. Psalm 139:14



So God created man in his own image, in the image of God he created him; male and female he created them.

Genesis 1:27



I praise you, for I am fearfully and wonderfully made. Wonderful are your works; my soul knows it very well. Psalm 139:14

And as you wish that others would do to you, do so to them.

Luke 6:31




Jesus said to her, "I am the resurrection and the life. Whoever believes in me, though he die, yet shall he live." John 11:25

For we are his workmanship, created in Christ Jesus for good works, which God prepared beforehand, that we should walk in them. Ephesian's 2:10







Daily Assembly Scripts

Day 1: Aussie Opening Assembly

Welcome (2 minutes)

SUPPLIES FOR DAY 1 WELCOME: Big suitcase stuffed with clothes for all seasons (winter coat and hat, summer clothes, swim stuff, etc.) and other items such as a snorkel mask, outback hat, water bottle, and first aid kit.

Note: If you use other items, adjust the text slow to mention whatever you've put in there. Or, and way to do this is to actually put on and carry a ten.

value of life! Did you know you're of greet to us because you're of great value to God? He die you in his image!

Person 2: Come out huffing and puffing and carrying the suitcase as if it's very heavy. Have it unalpped so everything will fall out at the right time, but hold it under your arm to keep it closed for now.

Person 1: Ahh, g'day there, mate! What's going on?

Person 2: G'day! I just landed here in Australia and I'm so excited to start exploring! It's gonna be a beaut.

Person 1: A ... a ... what?

Person 2: You know, a beaut. Great! Bonzer! Fantastic!

Person 1: Oh, right, right! A beaut.

just then the sultrase opens up and everything falls out all over the place, in a big mess.

Person 1: Whoa, mate, what's all this stuff? Begin to hold up stuff and toss it across the way as you say the following. Snockel mask? Outback hat? Winter coat? Hat? Water bottle? Pirst aid kit? Why do you have all this for Australia? I mean, a winter coat and hat? Really?

Person 2: Well, Australia's a land of extremes. Sure, it has areas that are blistering hot, but it also has the ocean, rainforests, and even arctic cold temperatures with penquins! I just want to be prepared.

Person 1: Wow, who knew? Well, in the midst of all these unique spots in Australia, the Land Down Under, we're going to a special one. I wonder where it might be.

Person 2: I don't know, but before we head there, I want to sing a song to get in the mood!

Person 1: Okay, let's wait and let the mates know our first destination when they get to their Land Down Under Lessons. But now, everybody up on those feet and let's sing our theme song, "Zoomenna"!

Song (3 minutes)

"Zoomerang"

Song (3 minutes)

Contemporary: "Do You Not Know?" / Traditional: "You Can't Make a Monkey out of Me"

Mission Moment (5 minutes)

SHOW: "Life's Amuzing Adventure" slide

As we spend this week learning about the people God created in his image, we're going to meet a boy or girl living in a different part of the world. We're partnering with Children's Hunger Fund to help children just like these, who are living in poor conditions and don't have enough to eat.

But the best part is you can help them! And along with sending food, you can help them hear about Jesus, too!

SHOW: "Life's Amazing Adventure-Mim" slide

Are you ready to meet the first child? Pause for participation.

Great! Today, we're going to meet a very little girl named

Mimi, who lives in the country of liw anda.


SHOW: Video 1—Mimil Country: Rwanda Problem: Extreme Hunger

Did you notice where Mimi and her family live? Their house is made out of mud, and they live very far away from other people. There aren't a lot of options for her mother to find work, and she has a lot of growing children to feed. Five children. And she has to provide food for them all by herself? But even where Mimi and her family lives, a local pastor came to deliver Food Paks from Children's Hunger Fund and share with her family about Jesus!

Do you want to help kids like Mimi? Pruse for participation. Great! This week at VBS, we'll be collecting coins to put in these Coin Paks. Show Coin Pak. Take this home today and tell your family and friends about Mimi. Ask them to help you collect coins for meals. It only costs 25¢ to provide a nutritious meal for a hungry child.

These meals will be packed into a Children's Hunger Fund Food Pak, which is a box with about 20 pounds of nutritious food inside. That's enough to feed a family of four for about a week.

Turfle-y Terrific Science and Crafts



Mission Moment

The VES mission emphasis provides a unique and practical opportunity for children to learn about and participate in the work of gospel-centered ministries that serve the poor. Each day's segment will take 15–20 minutes.

This year, we've partnered with Children's Hunger Fund to provide food and the hope of the gospel to hungry children in the US and across the globe. Life's Amozing Adventure is a fun and meaningful addition to your VBS program, teaching kids about poverty around the world and empowering them to make a difference.

Note that the Children's Hunger Fund scripts are also provided in the Assembly Catale for those who would like to offer a mission time then. Coordinate with your director and assembly leader on who is doing what concerning the mission time.

Life's Amazing Adventure

Life's Amazing Adventure is a powerful addition to your VBS program. Your kids will explore five different countries, discovering that everyone is a breasure to God. They'll also learn about children living in poverty around the world and ways to make a difference.

As your students explore Rwanda, Haiti, Albania, Myanmar, and the US, they'll hear the stories of boys and girls whose lives have been touched by poverty. These children have no guarantee of meals, shelter, or an education. They need help. And they need the hope that only comes from salvation in lesus Christ.

The good news is you and your kids have the power to make a difference?

The Bible says that giving generously to the poor is really giving generously to God himself (Proverbs 19:17). Teach your VBS class the great joy that comes from sacrificing for the sake of Jesus and his gropel.

Life's Amazing Adventure!

During the Mission Moment, your group will meet Harpes, a fun-loving adventurer who loves exploring all of God's incredible creations. Using her experiences living in the Australian Outback, Harper will share what she's learned about the value of life. Each day, she'll take you to meet a child in another part of the world who needs your help.

Your mission is to collect coins to fill Children's Hunger Fund Coin Paks and help provide meals for children in need, just like the ones Harper introduces throughout the week.

When your VBS children earn coins for their Coin Paks, they make it possible for Children's Hunger Fund to fill Food Paks. A Children's Hunger Fund Food Pak is a box of up to 20 pounds of nutritious food that can feed a family for up to a week. In a Food Pak, a meal costs just 25c/ A dollar can provide four meals for hungry children.

The Food Paks are provided to partner churches in the US and around the world who deliver them to homes of families



in need. Along with food delivery, relationships are built and the respect is shared.

The following from sate available on the Digital Resources.

- · Daily videos
- · Daily scripts and activities
- Printable Prayer journals—Five days of true stories about hungry children living in poverty. These informative prayer briefings will help your kids connect with the real needs of suffering children.
- Printable "Map of the World" activity sheet, featuring locations of the children from the daily videos
- · Printable banner artwork
- PowerPoint images to help your kids track their fundratising progress
- · Printable fold-up Coin Pak bank for collecting coins
- Donation Submission Form to accompany your donation to CHF at the end of your VBS program

Purchasing Items

Included in your starter kit is a sample of the sturdy pop-up. Cotn Fak bank made for your kids to use as they collect.

